

40 DIGITAL KEY CABINET - FEATURES

Model No: KC-LFDKC-40

Manufactured from SPCC cold rolled steel





- Heavy gauge steel construction cabinet
 - Scratch-resistant finish.
- 2 Override Keys with each cabinet.
- > Full piano length hinge.
- > Batteries not included.

CARTON
DIMENSIONS:
550 x 630 x 370mm

NET WT:
2.20 kgs.

CABINET
DIMENSIONS:
270 x 308 x 65mm

GROSS WT:
2.40 kgs.











60 DIGITAL KEY CABINET - FEATURES

Model No: KC-LFDKC-60

Manufactured from SPCC cold rolled steel





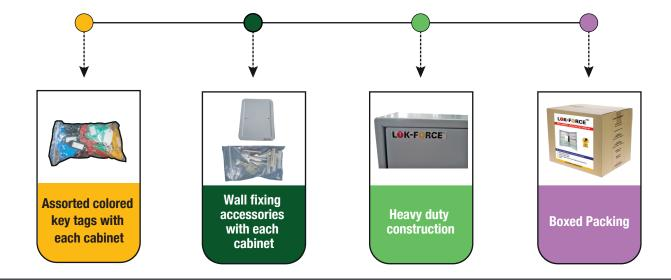
- Heavy gauge steel construction cabinet
 - Scratch-resistant finish.
- 2 Override Keys with each cabinet.
- > Full piano length hinge.
- Batteries not included.

CARTON
DIMENSIONS:
440 x 385 x 495mm

NET WT:
3.0 kgs.

CABINET
DIMENSIONS:
432 x 330 x 65mm

GROSS WT:
3.30 kgs.





120 DIGITAL KEY CABINET - FEATURES

Model No: KC-LFDKC-120

Manufactured from SPCC cold rolled steel





- Heavy gauge steel construction cabinet
 - Scratch-resistant finish.
- 2 Override Keys with each cabinet.
- > Full piano length hinge.
- > Batteries not included.

CARTON DIMENSIONS:
455 x 440 x 500mm
-----NET WT:
3.10 kgs.

CABINET DIMENSIONS: 375 x 432 x 65mm GROSS WT: 3.40 kgs.











Model No: KC-LFLD-50

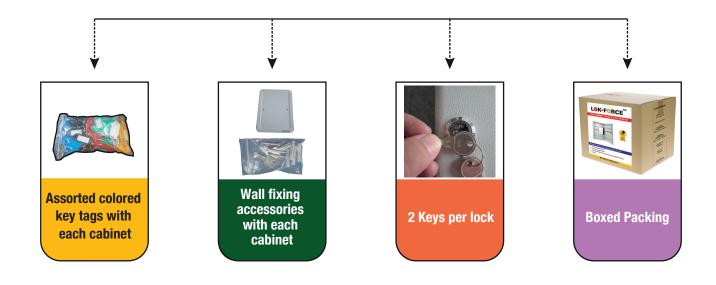
Manufactured from SPCC cold rolled steel



Heavy gauge steel construction cabinet

- > Scratch-resistant finish.
- > Full piano length hinge.
- > Fixed hooks.
- > 2 keys with each lock.

CABINET	CARTON
DIMENSIONS:	DIMENSIONS:
240 x 300 x 75mm	310 x 245 x 85mm
GROSS WT:	NET WT:
2.0 kgs.	1.90 kgs.





Model No: KC-LFHD-50

Manufactured from SPCC cold rolled steel



Heavy gauge steel construction cabinet

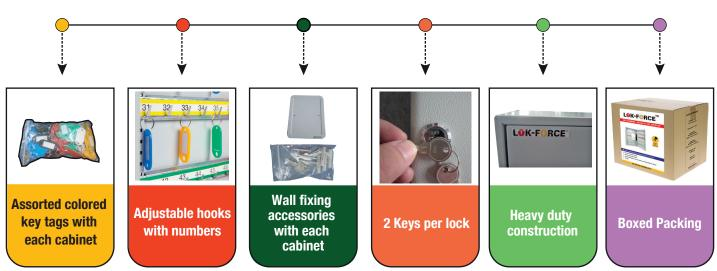
- > Scratch-resistant finish.
- > Full piano length hinge.
- Adjustable color coded hooks with numbers.
- 2 keys with each lock.

 CABINET DIMENSIONS:
 CARTON DIMENSIONS:

 550 x 380 x 80mm
 610 x 440 x 140mm

 GROSS WT:
 NET WT:

 5.80 kgs.
 5.60 kgs.





Model No: KC-LFHD-100

Manufactured from SPCC cold rolled steel



Heavy gauge steel construction cabinet

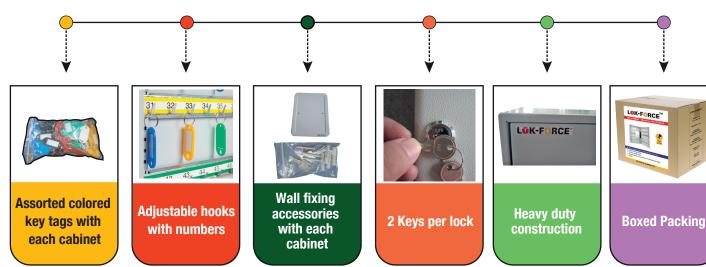
- > Scratch-resistant finish.
- > Full piano length hinge.
- Adjustable color coded hooks with numbers.
- 2 keys with each lock.

CABINET CARTON
DIMENSIONS: DIMENSIONS:

550 x 380 x 80mm 610 x 440 x 140mm

GROSS WT: NET WT:

6.50 kgs. 6.20 kgs.





Model No: KC-LFHD-150

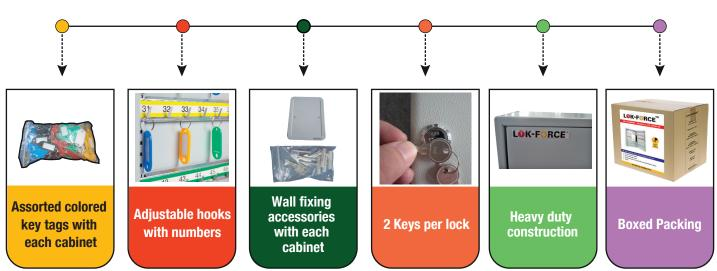
Manufactured from SPCC cold rolled steel



Heavy gauge steel construction cabinet

- > Scratch-resistant finish.
- > Full piano length hinge.
- Adjustable color coded hooks with numbers.
- 2 keys with each lock.

CABINET DIMENSIONS: 380 x 550 x 140mm	CARTON DIMENSIONS: 440 x 610 x 200mm
GROSS WT: 8.10 kgs.	NET WT: 7.80 kgs.





Model No: KC-LFHD-200

Manufactured from SPCC cold rolled steel



Heavy gauge steel construction cabinet

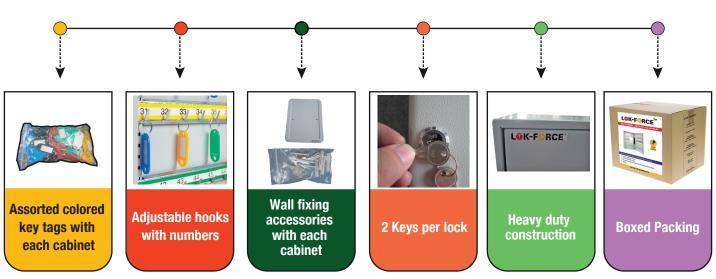
- > Scratch-resistant finish.
- > Full piano length hinge.
- Adjustable color coded hooks with numbers.
- 2 keys with each lock.

CABINET CARTON DIMENSIONS:

380 x 550 x 140mm 440 x 610 x 200mm

GROSS WT: NET WT:

9.6 kgs. 9.3 kgs.





Model No: KC-LFHD-300

Manufactured from SPCC cold rolled steel



Heavy gauge steel construction cabinet

- > Scratch-resistant finish.
- > Full piano length hinge.
- Adjustable color coded hooks with numbers.
- > 2 keys with each lock.

CABINET CARTON DIMENSIONS: 550 x 380 x 205mm 620 x 430 x 280mm

GROSS WT: NET WT: 20.6 kgs. 20.1 kgs.















Boxed Packing



Model No: KC-LFHD-400

Manufactured from SPCC cold rolled steel



Heavy gauge steel construction cabinet

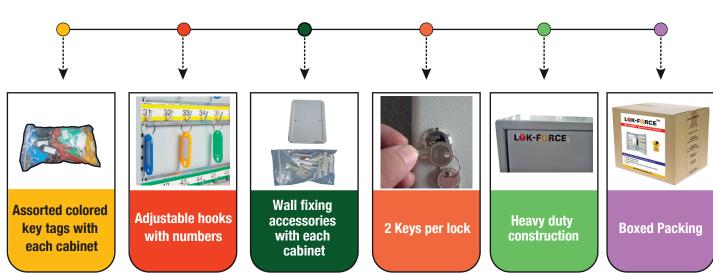
- > Scratch-resistant finish.
- > Full piano length hinge.
- Adjustable color coded hooks with numbers.
- 2 keys with each lock.

CABINET CARTON DIMENSIONS:

730 x 550 x 140mm 790 x 610 x 200mm

GROSS WT: NET WT:

22.3 kgs. 21.8 kgs.





Model No: KC-LFHD-600

Manufactured from SPCC cold rolled steel



Heavy gauge steel construction cabinet

- > Scratch-resistant finish.
- > Full piano length hinge.
- Adjustable color coded hooks with numbers.
- 2 keys with each lock.


CABINET CARTON DIMENSIONS: 730 x 550 x 205mm 790 x 610 x 265mm

GROSS WT: NET WT: 30.7 kgs. 30.2 kgs.













Boxed Packing



Model No: KC-LFHD-1170

Manufactured from SPCC cold rolled steel



Heavy gauge steel construction cabinet

- > Scratch-resistant finish.
- > Full piano length hinge.
- Adjustable color coded hooks with numbers.
- 2 keys with each lock.

CABINET CARTON **DIMENSIONS: DIMENSIONS:** GROSS WT: **NET WT:** 51.40 kgs. 50.40 kgs.













Heavy duty construction



Boxed Packing

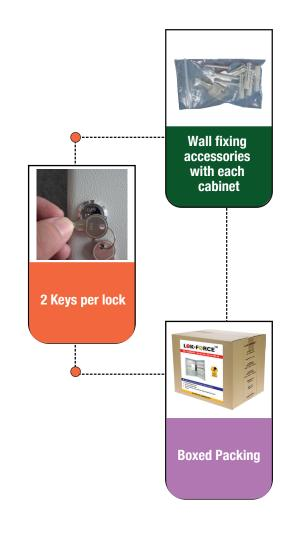


SUGGESTION BOX

Model No: CAB-SB

Manufactured from SPCC cold rolled steel





Heavy gauge steel construction cabinet

- > Scratch-resistant finish.
- 2 keys with each lock.

CABINET DIMENSIONS: 215 x 185 x 150mm	CARTON DIMENSIONS: 208 x 170 x 234mm	
GROSS WT: 1.60 kgs.	NET WT: 1.50 kgs.	

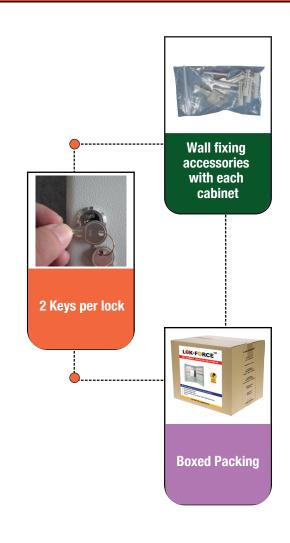


EMERGENCY KEY CABINET

Model No: KC-LFEKC-3

Manufactured from SPCC cold rolled steel





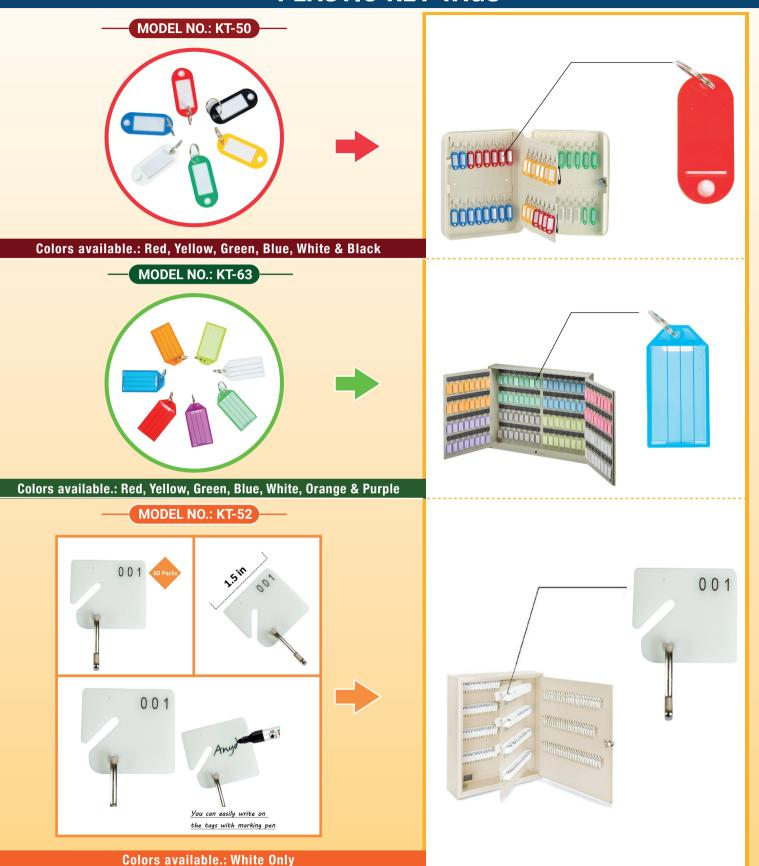
Heavy gauge steel construction cabinet

- > Scratch-resistant finish.
- 2 keys with each lock.

CABINET DIMENSIONS: 120 x 150 x 80mm	No. of key hooks: 3
GROSS WT: 0.60 kgs.	NET WT: 0.55 kgs.



PLASTIC KEY TAGS



LOTO SAFETY REQUISITES TRADING L.L.C.

Landline: +971-4-4539779 DUBAI - UAE Qaid Zohar: +971-50-5843270 Yusufi F: +971-55-9020526